

Synonym

Delta3,delta-like 3 (Drosophila),delta-like protein 3,DLL3,Pudgy,SCDO1,SCDO1delta3

Source

Cynomolgus DLL3 (27-488), His Tag(DL3-C52H9) is expressed from human 293 cells (HEK293). It contains AA Ala 27 - Arg 488 (Accession # A0A2K5WSR1-1).

Predicted N-terminus: Ala 27

Molecular Characterization

DLL3(Ala 27 - Arg 488) A0A2K5WSR1-1

Poly-his

This protein carries a polyhistidine tag at the C-terminus.

The protein has a calculated MW of 50.0 kDa. The protein migrates as 50-55 kDa when calibrated against <u>Star Ribbon Pre-stained Protein Marker</u> under reducing (R) condition (SDS-PAGE) due to glycosylation.

Endotoxin

Less than 1.0 EU per µg by the LAL method.

Purity

>90% as determined by SDS-PAGE.

Formulation

Lyophilized from 0.22 μm filtered solution in PBS, 0.2 M Arginine, pH7.4 with trehalose as protectant.

Contact us for customized product form or formulation.

Reconstitution

Please see Certificate of Analysis for specific instructions.

For best performance, we strongly recommend you to follow the reconstitution protocol provided in the CoA.

Storage

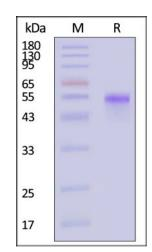
For long term storage, the product should be stored at lyophilized state at -20°C or lower.

Please avoid repeated freeze-thaw cycles.

This product is stable after storage at:

- -20°C to -70°C for 12 months in lyophilized state;
- -70°C for 3 months under sterile conditions after reconstitution.

SDS-PAGE

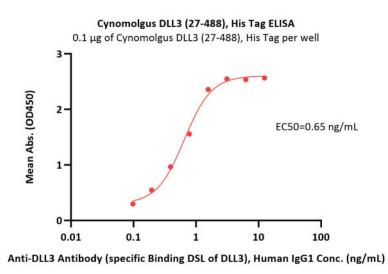


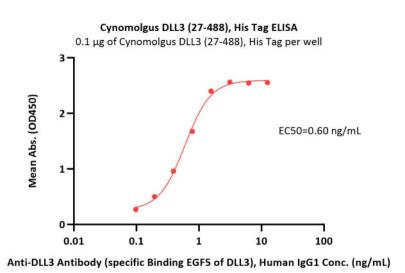
Cynomolgus DLL3 (27-488), His Tag on SDS-PAGE under reducing (R) condition. The gel was stained with Coomassie Blue. The purity of the protein is greater than 90% (With <u>Star Ribbon Pre-stained Protein Marker</u>).

Bioactivity-ELISA





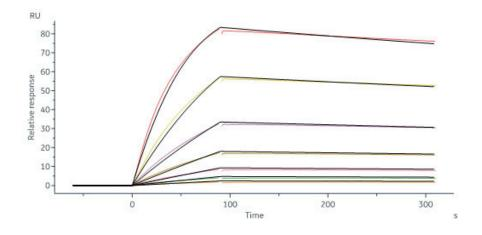




Immobilized Cynomolgus DLL3 (27-488), His Tag (Cat. No. DL3-C52H9) at 1 μ g/mL (100 μ L/well) can bind Anti-DLL3 Antibody (specific Binding DSL of DLL3), Human IgG1 with a linear range of 0.1-3 ng/mL (QC tested).

Immobilized Cynomolgus DLL3 (27-488), His Tag (Cat. No. DL3-C52H9) at 1 μ g/mL (100 μ L/well) can bind Anti-DLL3 Antibody (specific Binding EGFs of DLL3), Human IgG1 with a linear range of 0.1-3 ng/mL (Routinely tested).

Bioactivity-SPR



Bispecific T-cell Engager captured on Protein A Chip can bind Cynomolgus DLL3 (27-488), His Tag (Cat. No. DL3-C52H9) with an affinity constant of 1.02 nM as determined in a SPR assay (Biacore 8K) (Routinely tested).

Background

Delta-like protein 3 (DLL3) is a transmembrane protein that belongs to the Delta/Serrate/Lag-2 (DSL) family of Notch ligands. May be required to divert neurons along a specific differentiation pathway. Plays a role in the formation of somite boundaries during segmentation of the paraxial mesoderm. DLL3 protein is expressed on the surface of tumor cells but not in normal adult tissues.

Clinical and Translational Updates

